Software Requirements Specification

for

Nekoya

Version 1.0.0

Prepared by

Group Name: Kelompok 4

Kelvin Samuel	535200008	kelvin.535200008@stu.untar.ac.id
Matthew Patrick	535200018	matthew.535200018@stu.untar.ac.id
Michael William Jonathan	535200030	michael.535200030@stu.untar.ac.id
Hans Edison	535200041	hans.535200041@stu.untar.ac.id
Donni Suharyanto	535200042	donni.535200042@stu.untar.ac.id

Instructor: DESI ARISANDI S.Kom., M.T.I.

Course: Software Development

Date: Monday, 30 May 2022

Table Of Contents

Table Of Contents	2
Introduction	3
Purpose	3
Scope	3
Overview	3
Overall Description	4
Product Perspective	4
Product Functions	4
User Characteristics	5
Constraints	5
Assumptions and Dependencies	5
Specific Requirements	6
External Interface Requirements	6
User Interfaces	6
Functional Requirements	14
Context Diagram	14
Data Flow Diagram	15
DFD Level 1	15
DFD Level 2	16
Use Case	19
Activity Diagram Swimlane	19
Class Diagram	21
Entity Relationship Diagram	22
System Overview	23
Sequence Diagram	24
Performance Requirement	29
Additional Information	30

1 Introduction

1.1 Purpose

The purpose of this document is to describe what our software will do and how it will be expected to perform. The software we are building is an e-commerce app that allows people to buy shoes straight from your phone.

This SRS is intended for our instructor to check, approve, and oversee the making of this SRS. It is also for the developers of this application to know the design of this application.

1.2 Scope

This application is an e-commerce app named Nekoya, that is gonna be used to buy various types of shoes. The purpose of this app is so people can buy various types of shoes using just one app. This application is aimed at people who want to see and buy shoes straight on their mobile devices.

The obvious benefits of using this instead of our E-Commerce website is that it's more intuitive and looks better for people shopping using a mobile phone instead of a computer browser.

The Nekoya application is useful if you want to buy shoes because it's easier to use the application and it can be done anywhere, anytime and directly in real time. The Nekoya application supports both iOS and Android platforms.

1.3 Overview

This SRS contains the purpose, description, and design of Nekoya application such as application functions, constraints, dependencies used by the application, and specification requirements.

This SRS is organized according to the IEEE Software Requirements Specification Template, and according to our Instructor's provided template.

2 Overall Description

2.1 Product Perspective

This application is not considered a Self-Contained app because it is technically a frontend application that connects to our backend server which is where most of the processing occurs since the app mostly allows users to just see and buy shoes from our catalog. The owner of the store can also add items to the catalog by using the app.

The Backend of our application is running Node.Js which is hosted on the main server and connects to our application through the Internet. We use our APIs to send and receive data from the frontend mobile application to the main server such as to Login, Register, make Transactions, etc.

The Application that we're building should run just fine in various mobile devices because we are using Flutter which allows the codebase to be developed into many different formats. It's also lightweight enough that it should run in most modern smartphones that people use today.

The backend of our application should be able to run in any types of hardware. As long as it can run Node.Js, then it should be good enough to run the server.

2.2 Product Functions

- Splash Screen: Splash screen is used to display the logo of the Nekoya App
- **Home Screen :** Screen featuring a variety of our new and popular products, also with search functionality
- Newsletter: Function to get the latest update via email
- **Products List**: Show all available products
- **Product Details :** Show specific product details
- Login: Using credentials to access an account
- Register: Using credentials to create an account
- Forgot Password : Screen to reset an account's password
- Shopping Bag: List of items to be purchased
- Checkout : A process for doing the transaction
- Payment : Process for the user to pay the items that has been purchased
- Transactions List: List of transactions
- **FAQ**: A list of questions and answers relating to a particular subject, especially one giving basic information for users of a website or application
- About Us Page: A reflection of the purpose and personality of the business
- 2-Factor Verification: A function that can be enabled per account, to add more security by having the need to input an OTP number from Telegram everytime the user tries to login.
- Search : A function for user to search items from our catalog

• Active Sessions: A feature that allows users to see devices that are currently logged in to Nekoya.

2.3 User Characteristics

Basic knowledge of using an E-Commerce app is needed to operate this application. The User should know how an E-Commerce system works and how to use it properly. From the application design itself, the user interface will be user friendly enough to guide the user on how to use the app properly.

2.4 Constraints

- The backend server must support parallel operations so that multiple users can view, access, and do transactions at the same time.
- Security-wise, the passwords for user accounts must always be encrypted..
- To use the app, you need a usable internet connection.

2.5 Assumptions and Dependencies

- Database : MySQL
- Programming Language : Node.JS (Web/Backend), Dart (Mobile Application)
- Framework : ExpressJS (Web/Backend), Flutter (Mobile Application)
- Web Server : Nginx (Web/Backend)

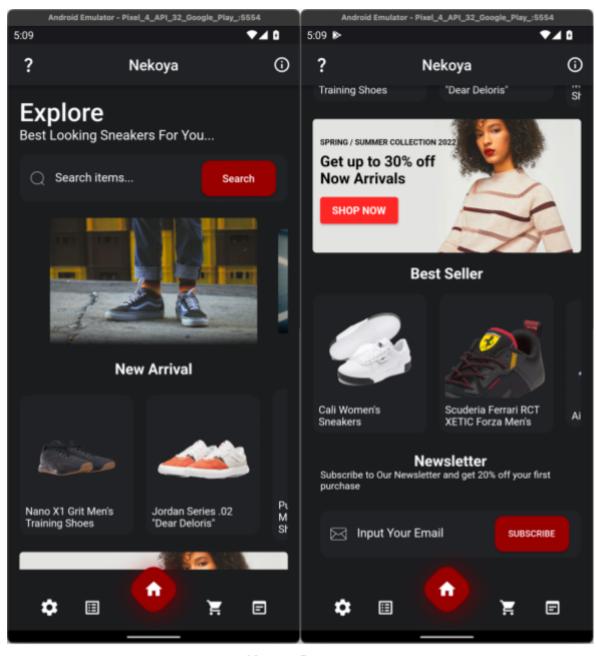
Some of our NodeJs Packages that are crucial for our backend system to work properly:

- 1. Axios
- 2. bcrypt
- 3. body-parser
- 4. cookie-parser
- 5. ejs
- 6. express
- 7. express-session
- 8. morgan
- 9. mysql2
- 10. nodemailer
- 11. rand-token

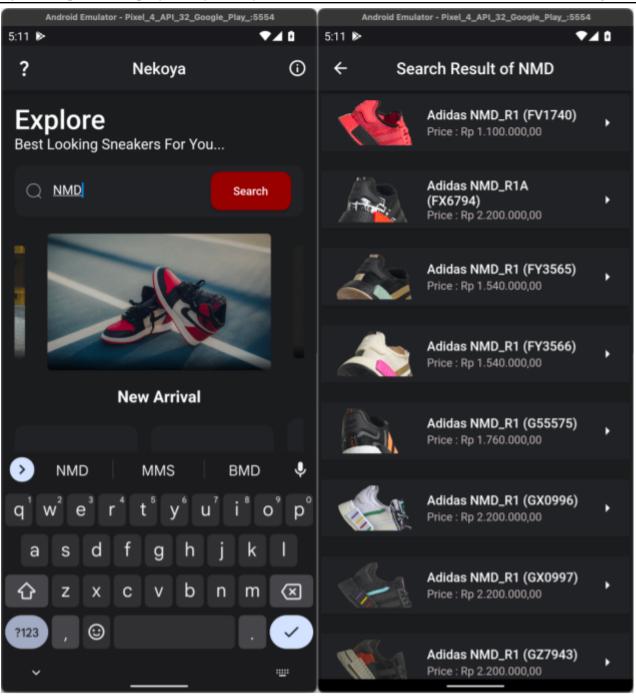
3 Specific Requirements

3.1 External Interface Requirements

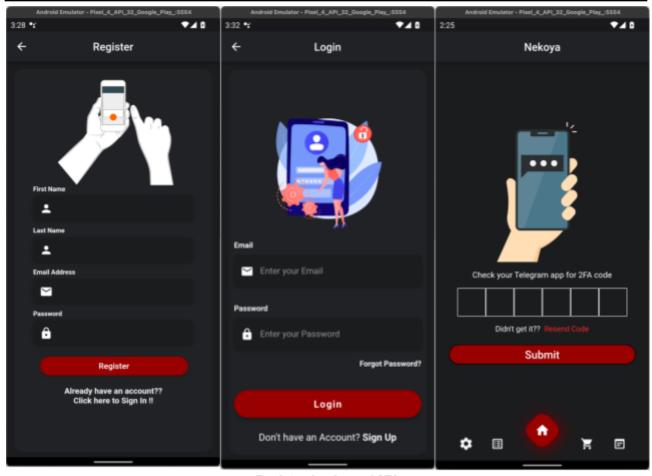
3.1.1 User Interfaces



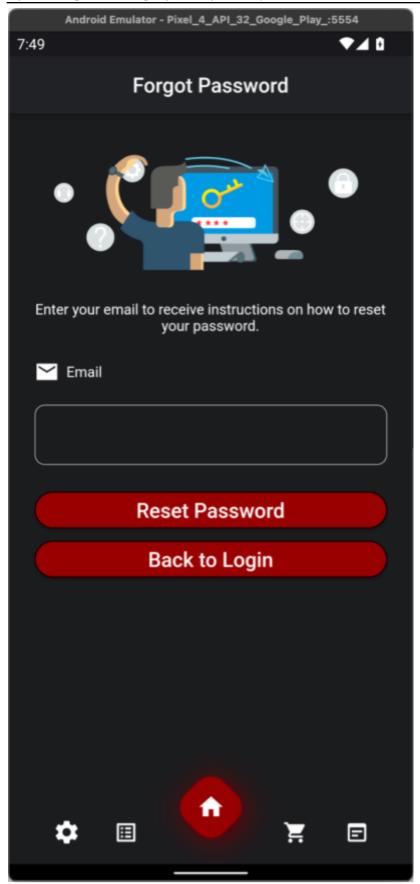
Home Screen



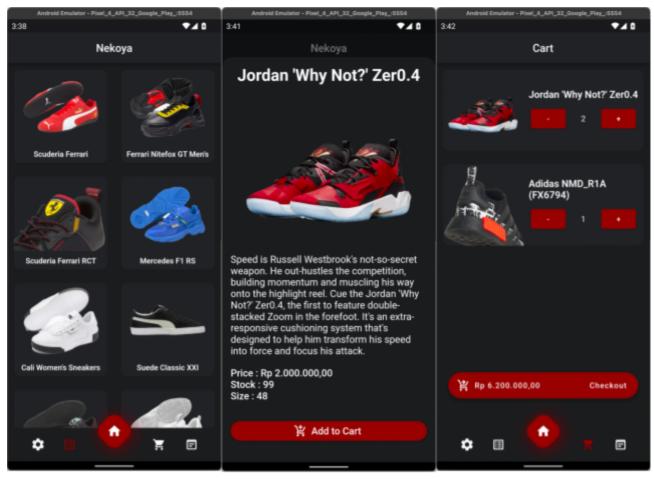
Search Function



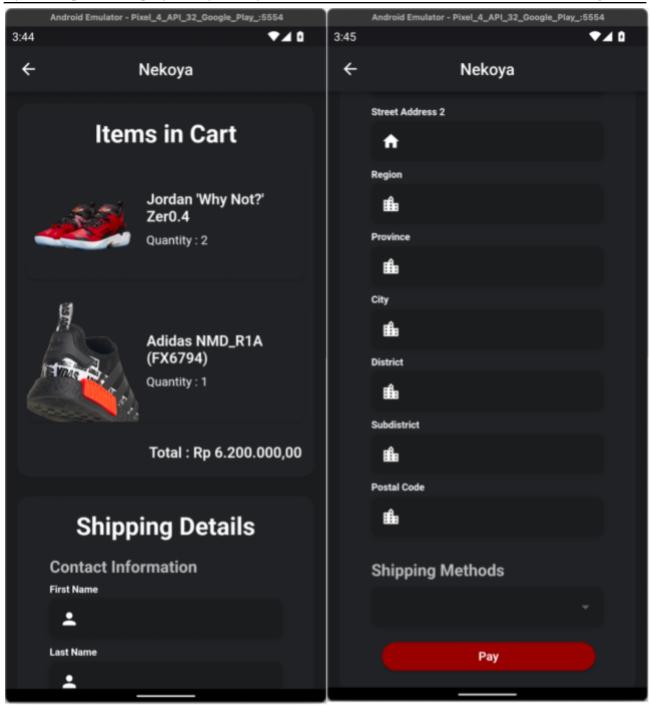
Register, Login, and 2FA



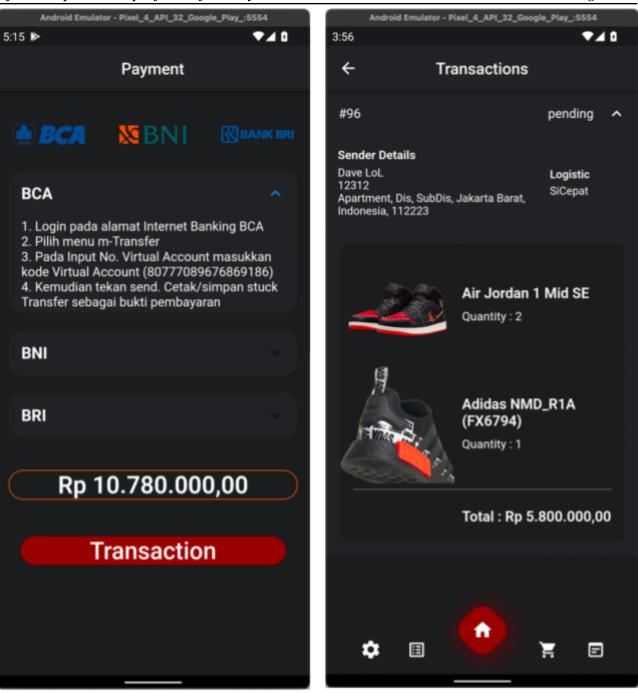
Password Reset Function



Products List, Individual Product Card, and Shopping Cart



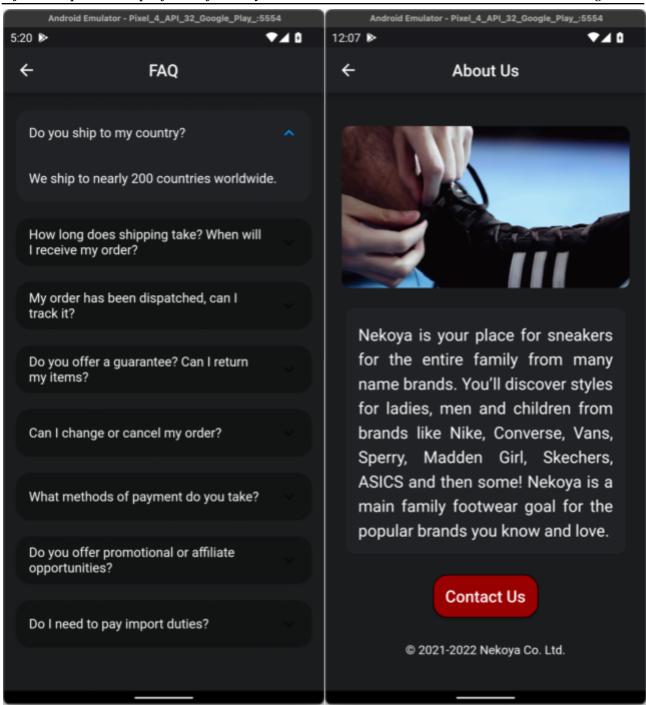
Checkout Page



Payment and Transactions Page



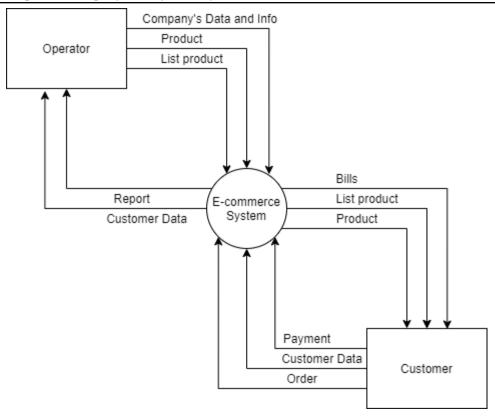
Active Sessions Screen



FAQ and About Us

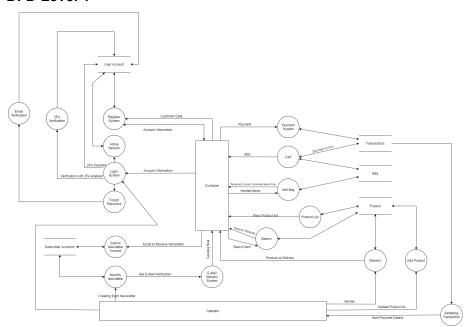
3.2 Functional Requirements

3.2.1 Context Diagram

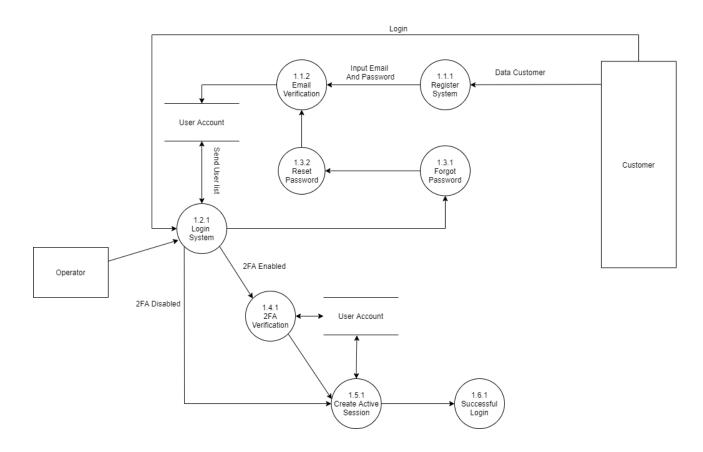


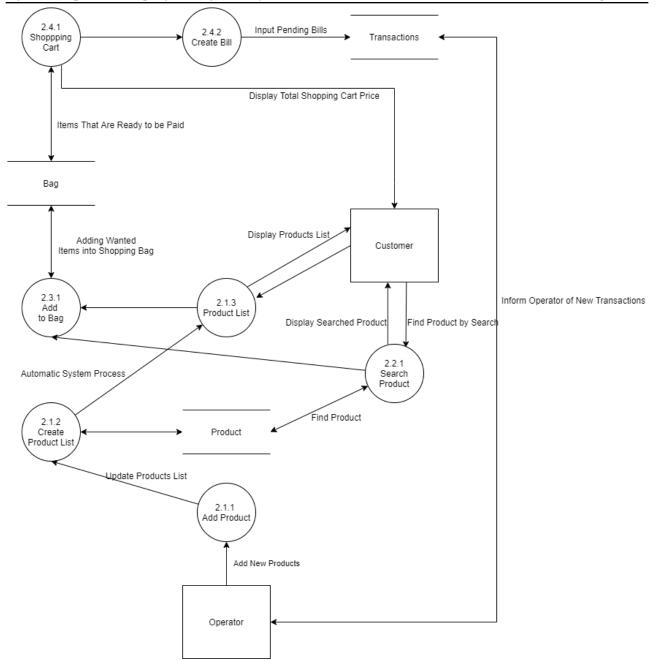
3.2.2 Data Flow Diagram

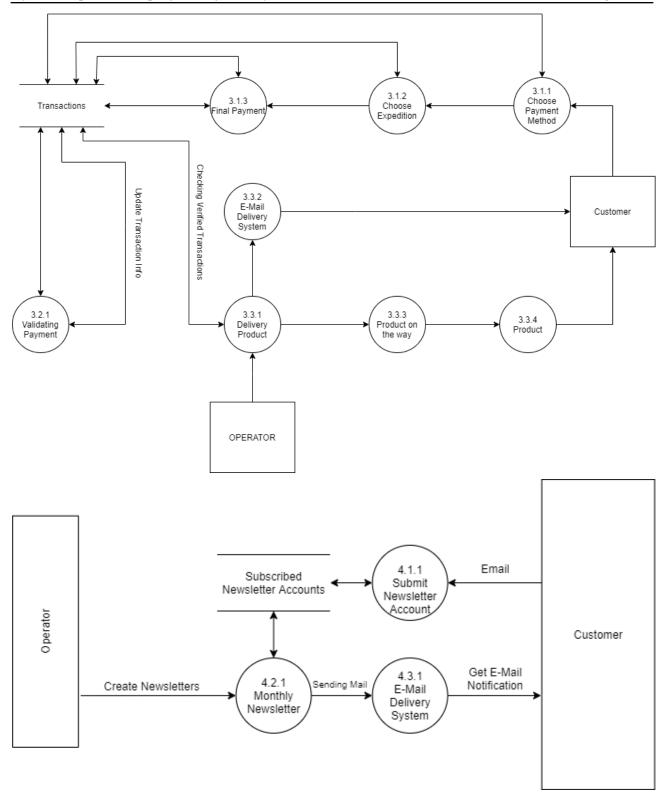
DFD Level 1



DFD Level 2

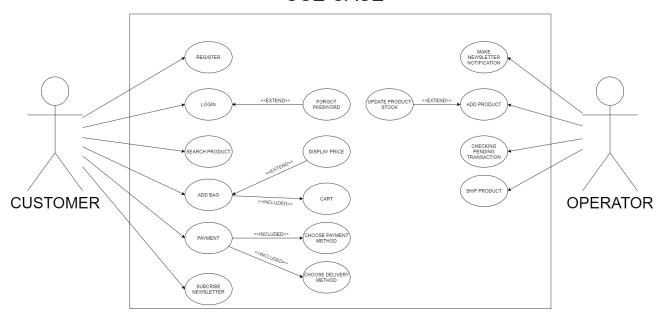




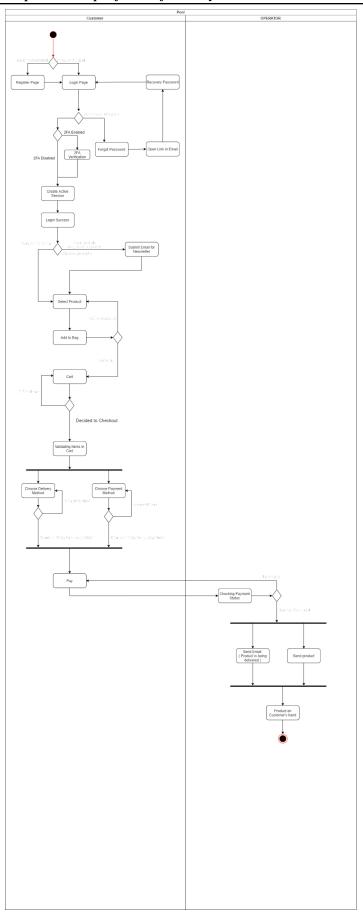


3.2.3 Use Case

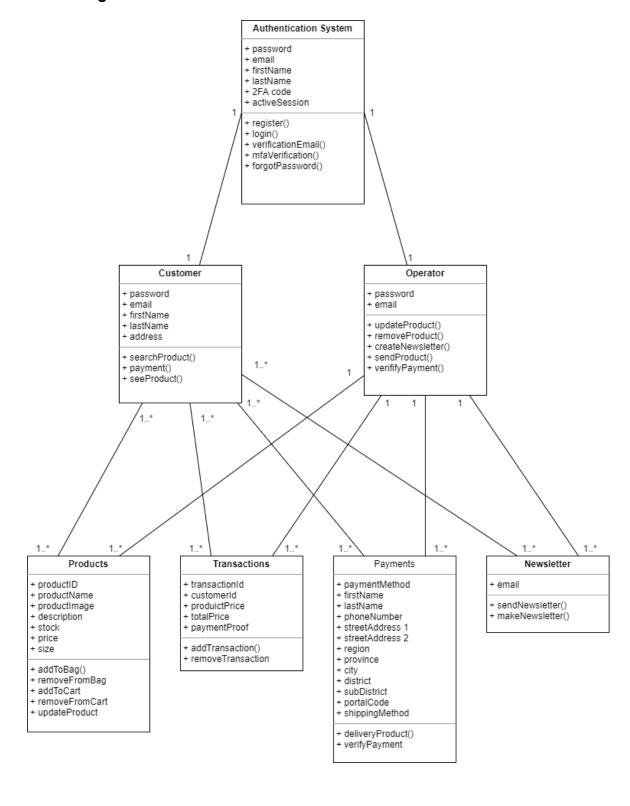
USE CASE



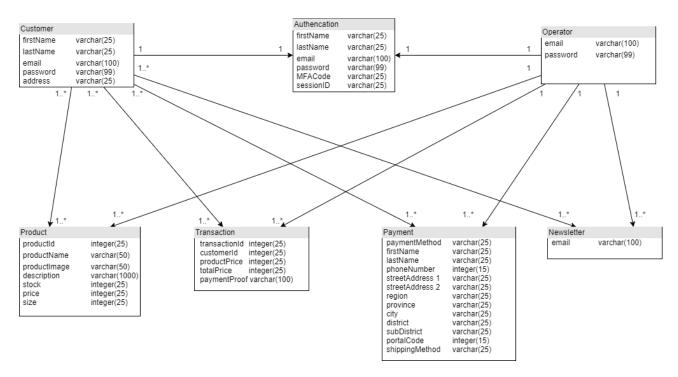
3.2.4 Activity Diagram Swimlane



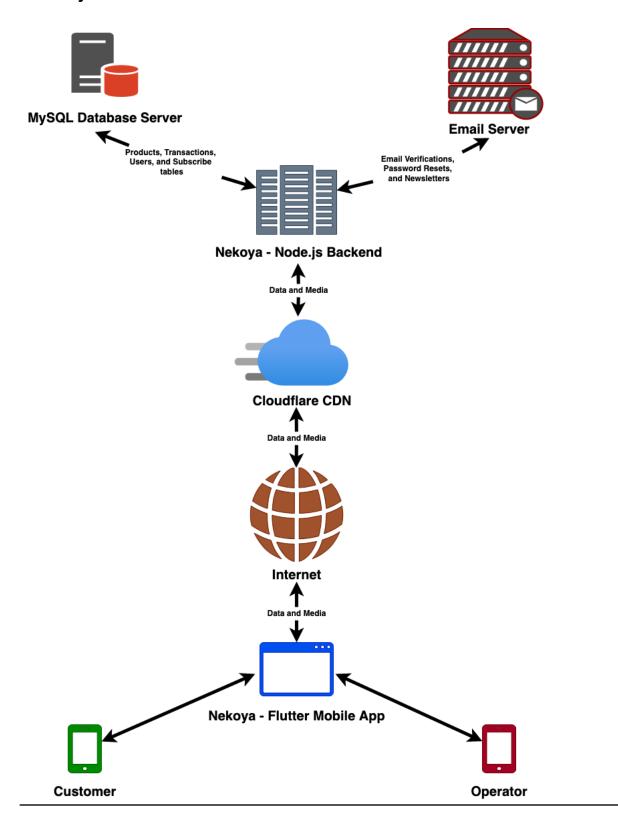
3.2.5 Class Diagram



3.2.6 Entity Relationship Diagram

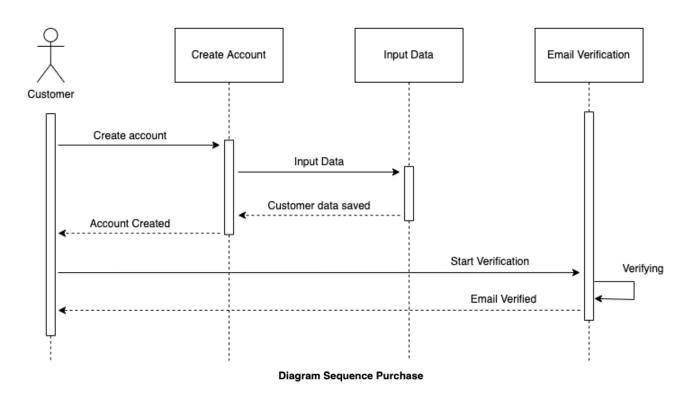


3.2.7 System Overview



3.2.8 Sequence Diagram

Diagram Sequence Register



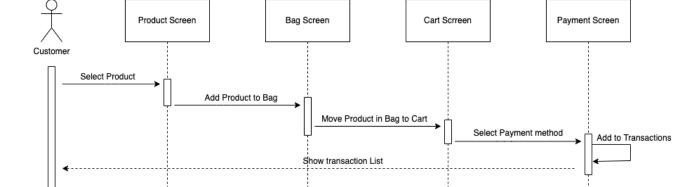


Diagram Sequence Subscription Newsletter

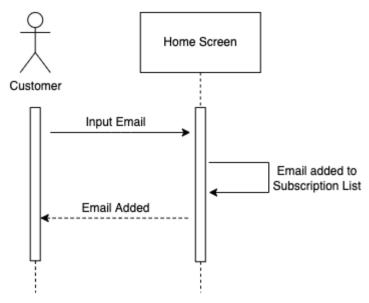


Diagram Sequence Update Product by Operator

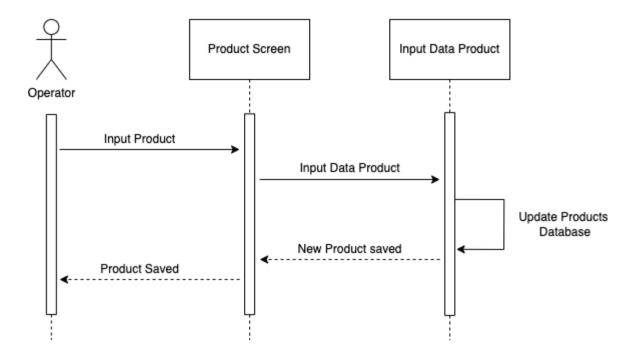


Diagram Sequence Delivery Product by Operator

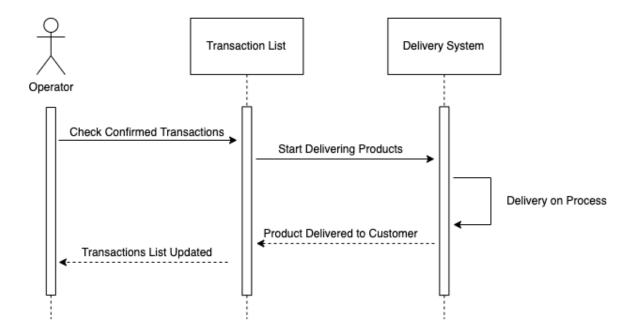


Diagram Sequence Reset Password

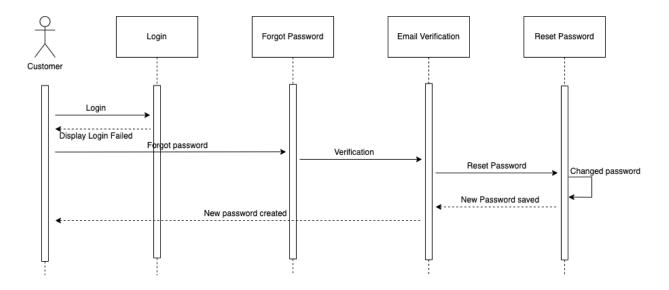


Diagram Sequence Login

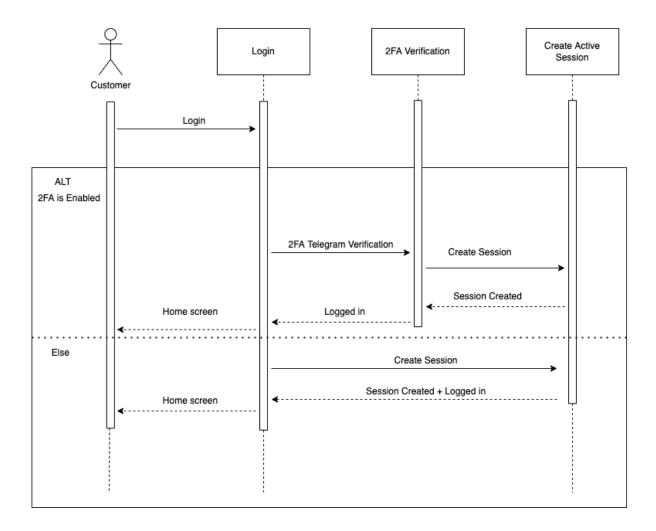
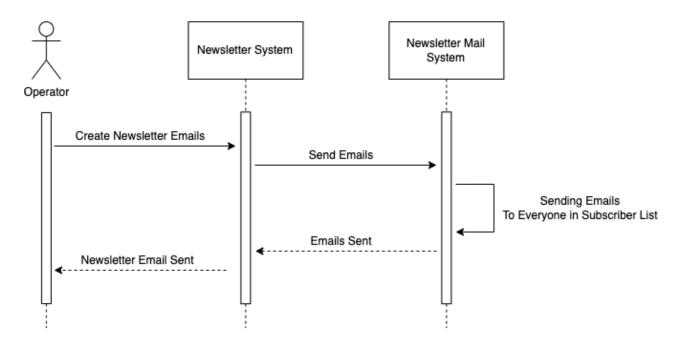


Diagram Sequence Newsletter by Operator



3.3 Performance Requirement

Performance-wise, the system needs to be responsive enough. This means delay shouldn't take much more than 2-5 seconds or so. Security-wise, it needs to be able to keep users' passwords in an encrypted format to increase security. Reliability-wise, it needs to be up 99% of the time. The maximum downtime allowed per day is 10 minutes combined throughout the day.

4 Additional Information

Backend GitHub Repository Frontend GitHub Repository API Documentation

- = https://github.com/Nekoya-Site/Web
- = https://github.com/Nekoya-Site/App
- = https://docs.nekoya.moe.team/